

COMMUNITY

FENCING MASTER PLAN

REVIEWED BY:



CHELSEA WHITNEY | DROPLINE DESIGNS LLC
WWW.DROPLINEDESIGNS.COM



TABLE OF CONTENTS

Guidelines	2
Map	3
Privacy Fencing - Custom Avimore Elite	4
Semi-Privacy Fencing - Avimor Breeze	5
View Fencing - Wrought Iron	6

Fencing provided by Butte Fence.

For information, contact Chuck Elliott at tel: 208.884.0203x105; email: chuck.elliott@buttefence.com

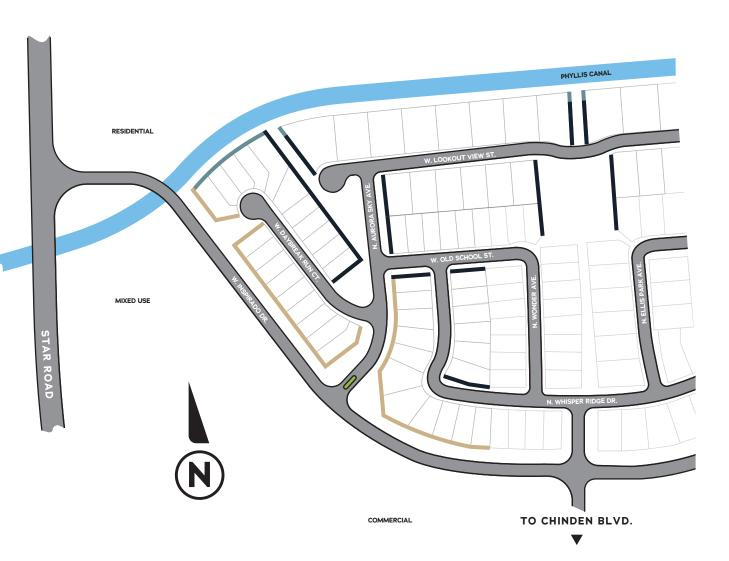
Guidelines

Fences shall not extend into the front yard and shall be between two feet (2') behind the front corner and back no more than 1/3 of the length of the side of the house/garage. Rim Lots are exempt from this requirement, but Rim Lot fencing plans will be evaluated on aesthetics and approved on an individual basis.

- All required fencing types designated in the Community Fencing Master Plan.
- Fencing between homes to be provided by homeowner or builder. Common area fencing will be done by developer.
- Privacy fencing is required between homes (Rim Lots excluded).
- Semi-privacy fencing to comprise the wings between homes.
- Rim Lots are required to use semi-privacy fencing for all fencing, excluding the rear of the lot and the last 16' between homes.
- Rim Lots are required to use view fencing for the last rear 16' between homes.
- Rim Lots are only permitted to use view fencing for the rear of the property. No
 fencing is also acceptable.
- The top slats of the privacy fence must always align with the top slats of the semi-privacy fence where they meet for aesthetic continuity.
- Privacy screening on fencing allowed up to a max. of 2' above finished grade.



MAP



Privacy Fencing	
Semi-Privacy Fencing	
View Fencing	

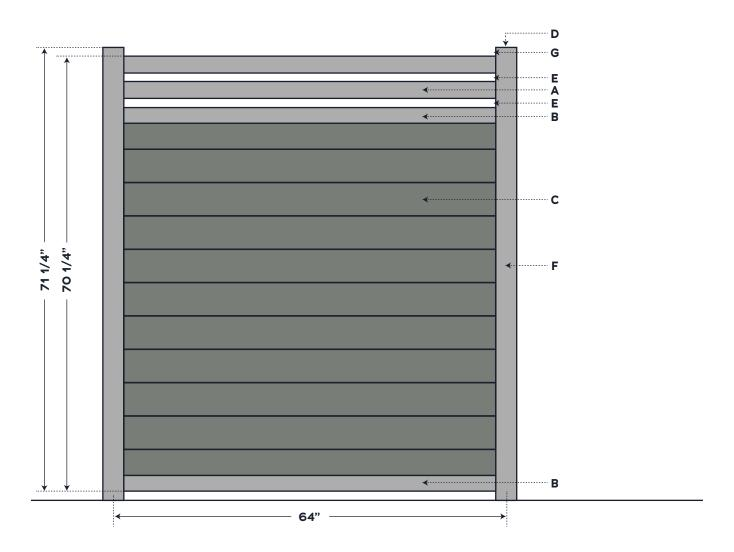


PRIVACY FENCING

CUSTOM AVIMORE ELITE

Aluminum Post and Rail with Composite Panel and 2 Aluminum Slats on Top

A. Avimore Breeze Rail	1" X 3" X 72" (2 slats)
B. Avimore Slotted Rail	1" X 2 3/4" X 64"
C. Elite Panel	7/8" X 5 3/8" X 64" (11)
D. Flat Internal Cap	3" X 3" (2)
E. Aluminum Spacer	1" (2)
F. Avimore H Post	3" X 3" X 96" (2)
G. 1" Space Above Rail For Cap	






SEMI-PRIVACY FENCING

AVIMORE BREEZE

Aluminum Post and Aluminum Panel with Spacing between Slats

A. Avimore Breeze Panel	1" X 3" X 72" (18 slats)
B. Aluminum Spacer	1" (17)
C. Flat Internal Cap	3" X 3" (2)
D. Avimore H Post	3" X 3" X 96" (2)
E. 1" Space Above Rail for Cap	



Shading of fence is for material division and reference only. Does not depict the color of the fencing.



VIEW FENCING

WROUGHT IRON

5' Welded Two-Rail, Flat Top and Flat Bottom, Side-Facing Hardware

A. Top Rail	1" Square 16GA
B. Picket	5/8" Square 18GA
C. Bottom Rail	1" Square 16GA
D. Post	2" Square 16GA
E. Hardware	Side-mounted attachment

